Recursive Least-Squares Adaptive Filters

Dr. Yogananda Isukapalli

Contents

- Introduction
- Least-Squares problem
- Derivation of RLS algorithm
 - -- The Matrix Inversion Problem
- Convergence analysis of the RLS algorithm
- Application of RLS Algorithm
 --Adaptive Equalization

Introduction

- Linear least-squares problem was probably first developed and solved by Gauss (1795) in his work on mechanics
- L-S solutions have attractive properties;
 - can be explicitly evaluated in closed forms
 - can be recursively updated as more input data is made available
 - are maximum likelihood estimators in the presence of Gaussian measurement noise

- Over the last several years, a wide variety of adaptive algorithms based on least squares criterion has been derived
 - RLS (Recursive Least Squares) algorithms and corresponding fast versions
- FTF (Fast Transversal Filter)
- FAEST (Fast Aposteriori Error Sequential Technique)
 - QR and inverse QR algorithms
 - LSL (Least Squares Lattice) and QR decomposition

Least-Squares Problem

Consider a standard observation model in additive noise.

$$\mathbf{d}(i) = \mathbf{U}_i^H \mathbf{W} + \mathbf{n}(i)$$

d(i)...noisy measurement linearly related to W W...Is the unknown vector to be estimated U_i ...Given column vector n(i)...the noise vector

In a practical scenario, the W can be the weight vector, U_i The data vector, d(i) the observed output using a Series of Arrays and n(i) is the noise vector added at each sensor. If we have N+1 measurements then they can be grouped together into a single matrix expression;

$$\begin{bmatrix} \mathbf{d}(0) \\ \mathbf{d}(1) \\ \cdot \\ \cdot \\ \mathbf{d}(N) \end{bmatrix} = \begin{bmatrix} \mathbf{u}_0^H \\ \mathbf{u}_1^H \\ \cdot \\ \cdot \\ \mathbf{u}_N^H \end{bmatrix} \mathbf{W} + \begin{bmatrix} \mathbf{n}(0) \\ \mathbf{n}(1) \\ \cdot \\ \cdot \\ \mathbf{n}(N) \end{bmatrix}$$
$$\Leftrightarrow \mathbf{d} = \mathbf{U}\mathbf{W} + \mathbf{n}$$

The problem is to minimize the distance between **d** and $U\hat{W}$ Where \hat{W} is the estimated weight vector.

$$\min_{\mathbf{w}} \left\| \mathbf{d} - \mathbf{U} \hat{\mathbf{W}} \right\|^2$$

A least squares solution to the above problem is, $\hat{\mathbf{W}} = (\mathbf{U}^{\mathsf{H}}\mathbf{U})^{-1}\mathbf{U}^{\mathsf{H}}\mathbf{d}$

Let Z be the cross correlation vector and Φ be the covariance matrix.

$$\mathbf{Z} = \mathbf{U}^{H}\mathbf{d}$$
$$\Phi = \mathbf{U}^{H}\mathbf{U}$$
$$\hat{\mathbf{W}} = \Phi^{-1}\mathbf{Z}$$

The above equation could be solved block by block basis but we are interested in recursive determination of tap weight estimates **w**.

RLS algorithm

- The RLS algorithm solves the least squares problem recursively
- At each iteration when new data sample is available the filter tap weights are updated
- This leads to savings in computations
- More rapid convergence is also achieved

The derivation of RLS algorithm

The attempt is to find a recursive solution to the following minimization problem,

$$\varepsilon(n) = \sum_{i=1}^{n} \lambda^{n-i} |e(i)|^2$$

$$e(i) = d(i) - y(i) = d(i) - \mathbf{W}^H(n)\mathbf{U}(i)$$

$$\mathbf{U}(i) = [\mathbf{U}(i), \mathbf{U}(i-1), \dots, \mathbf{U}(i-M+1)]^T$$

$$\mathbf{W}(n) = [\mathbf{W}_0(n), \mathbf{W}_1(n), \dots, \mathbf{W}_{M-1}(n)], \text{ the length of filter is } M.$$

- The weighting factor has the property that $0 \ll \lambda \leq 1$.
- weighting factor is used to "forget" data samples in distant past, usual value is 0.99.

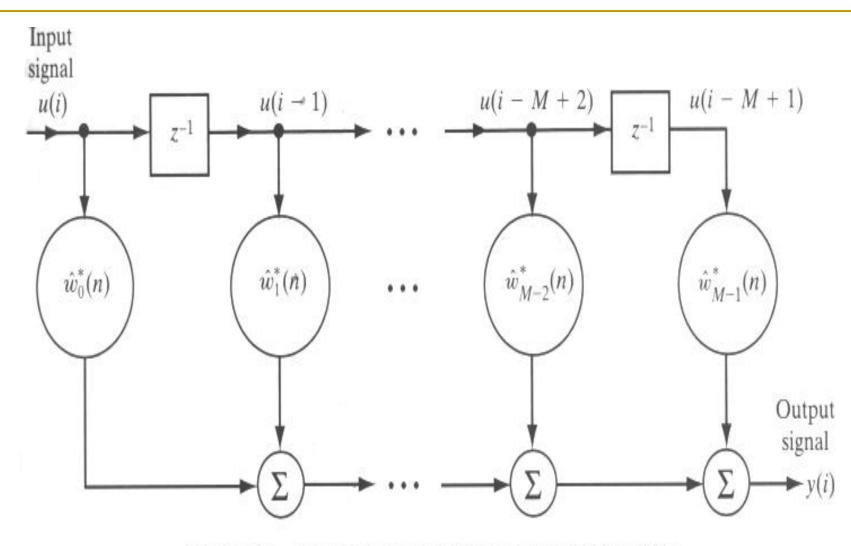


FIGURE 9.1 Transversal filter with time-varying tap weights.

 The optimum value for the tap-weight vector is defined by normal equations.

$$\Phi(n)\hat{\mathbf{w}}(n) = \mathbf{Z}(n) \Leftrightarrow \hat{\mathbf{w}}(n) = \Phi^{-1}(n)\mathbf{Z}(n)$$

$$\Phi(n) = \sum_{i=1}^{n} \lambda^{n-i} \mathbf{U}(i)\mathbf{U}^{H}(i) + \delta\lambda^{n}\mathbf{I}$$

$$\Phi(n) = \left[\lambda \sum_{i=1}^{n-1} \lambda^{n-i-1} \mathbf{U}(i)\mathbf{U}^{H}(i) + \delta\lambda^{n}\mathbf{I}\right] + \mathbf{U}(n)\mathbf{U}^{H}(n)$$

$$\Phi(n) = \lambda \Phi(n-1) + \mathbf{U}(n)\mathbf{U}^{H}(n)$$

$$\mathbf{Z}(n) = \sum_{i=1}^{n} \lambda^{n-i} \mathbf{U}(i)d^{*}(i), the cross correlation term$$

$$\mathbf{Z}(n) = \lambda \mathbf{Z}(n-1) + \mathbf{U}(n)d^{*}(n)$$

 Then we use the matrix inversion lemma to the recursive model of correlation matrix to make it possible to invert correlation matrix recursively

The matrix inversion lemma

- -A and B are two positive-definite M-by-M matrices
- -**D** is another positive-definite N-by-M matrix
- C is an M-by-N matrix.

Let $\mathbf{A}, \mathbf{B}, \mathbf{C}$ and \mathbf{D} be related as, $\mathbf{A} = \mathbf{B}^{-1} + \mathbf{C}\mathbf{D}^{-1}\mathbf{C}^{\mathrm{H}}.$

Then the inverse of A is given by,

 $\mathbf{A}^{-1} = \mathbf{B} - \mathbf{B}\mathbf{C}(\mathbf{D} + \mathbf{C}^{\mathrm{H}}\mathbf{B}\mathbf{C})^{-1}\mathbf{C}^{\mathrm{H}}\mathbf{B}.$

Application of matrix inversion lemma to the present Problem is based on the following definitions.

$$\mathbf{A} = \mathbf{\Phi}(n)$$
$$\mathbf{B}^{-1} = \lambda \mathbf{\Phi}(n-1)$$
$$\mathbf{C} = \mathbf{U}(n)$$
$$\mathbf{D} = 1.$$

- These definitions are substituted in the matrix inversion lemma
- After some calculations we get following equations

$$\mathbf{P}(n) = \mathbf{\Phi}^{-1}(n)$$

$$\mathbf{P}(n) = \lambda^{-1}\mathbf{P}(n-1) - \lambda^{-1}\mathbf{K}(n)\mathbf{U}^{H}(n)\mathbf{P}(n-1) (Riccati equation)$$

$$\mathbf{K}(n) = \frac{\lambda^{-1}\mathbf{P}(n-1)\mathbf{U}(n)}{1 + \lambda^{-1}\mathbf{U}^{H}(n)\mathbf{P}(n-1)\mathbf{U}(n)} = \mathbf{P}(n)\mathbf{U}(n)$$

- Now we have recursive solution to the inverse of correlation matrix
- Next we need update method for the tap-weight vector
- Time update for the tap-weight vector

$$\hat{\mathbf{W}}(n) = \mathbf{\Phi}^{-1}(n)\mathbf{Z}(n)$$

= $\mathbf{P}(n)\mathbf{Z}(n)$
= $\lambda \mathbf{P}(n)\mathbf{Z}(n-1) - \mathbf{P}(n)\mathbf{U}(n)d^{*}(n)$

By substituting the Riccati equation to the first term in the right side of the equation,

$$\hat{\mathbf{W}}(n) = \mathbf{P}(n-1)\mathbf{Z}(n-1) - \mathbf{K}(n)\mathbf{U}^{H}(n)\mathbf{P}(n-1)\mathbf{Z}(n-1) + \mathbf{P}(n)\mathbf{U}(n)d^{*}(n) = \hat{\mathbf{W}}(n-1) - \mathbf{K}(n)\mathbf{U}^{H}(n)\hat{\mathbf{W}}(n-1) + \mathbf{P}(n)\mathbf{U}(n)d^{*}(n)$$

Then using the fact that,

 $\mathbf{K}(n) = \mathbf{P}(n)\mathbf{U}(n)$

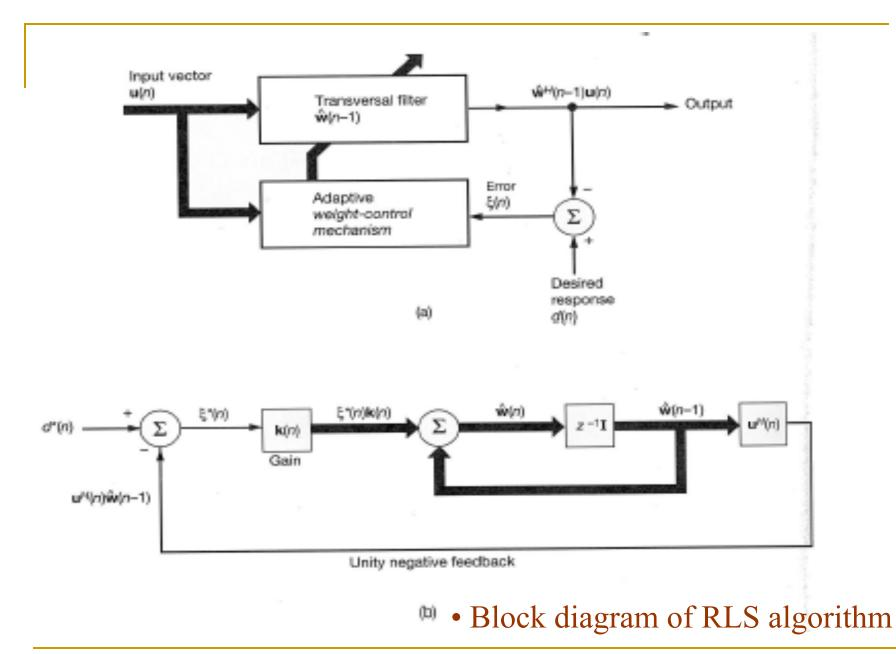
The desired recursion equation for updating the tap-weight Vector.

$$\hat{\mathbf{W}}(n) = \hat{\mathbf{W}}(n-1) + \mathbf{K}(n) \left[d^*(n) - \mathbf{U}^{H}(n) \hat{\mathbf{W}}(n-1) \right]$$
$$= \hat{\mathbf{W}}(n-1) + \mathbf{K}(n) \xi^*(n)$$
$$\xi(n) = d(n) - \mathbf{U}^{T}(n) \hat{\mathbf{W}}^*(n-1)$$
$$= d(n) - \hat{\mathbf{W}}^{H}(n-1) \mathbf{U}(n)$$

The block diagram shown in the next page illustrates the Use of *a priori* estimation error in RLS algorithm.

a priori estimation error is in general different from *a posteriori* estimation error e(n)

$$e(n) = d(n) - \hat{\mathbf{W}}^{H}(n)\mathbf{U}(n)$$



Summary of RLS algorithm

Initialize the algorithm by setting

$$\hat{\mathbf{W}}(0) = 0, \quad \mathbf{P}(0) = \delta^{-1}\mathbf{I}.$$

 $\delta = \begin{cases} \text{small positive constant for high SNR} \\ \text{large positive constant for low SNR} \end{cases}$

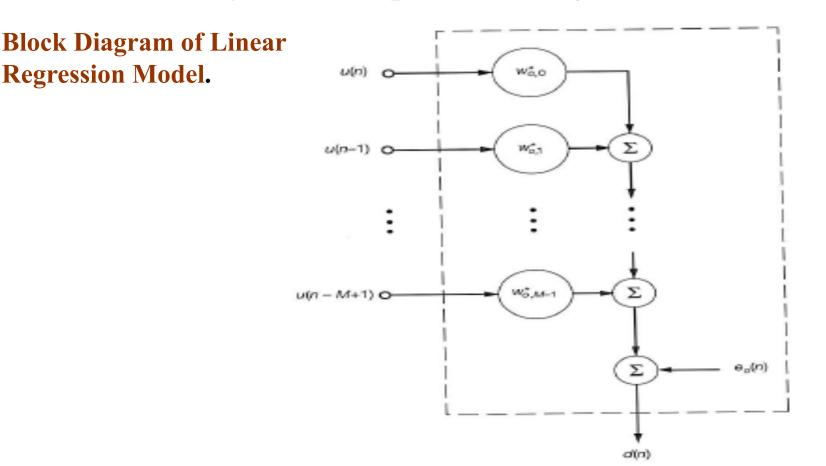
For each time instant of time, n = 1, 2, ... compute

$$\pi(n) = \mathbf{P}(n-1)\mathbf{U}(n). \ \mathbf{K}(n) = \frac{\pi(n)}{\lambda + \mathbf{U}^{H}(n)\pi(n)},$$

$$\boldsymbol{\xi}(\mathbf{n}) = d(n) - \hat{\mathbf{W}}^{H}(n-1)\mathbf{U}(n),$$
$$\hat{\mathbf{W}}^{H}(n) = \hat{\mathbf{W}}^{H}(n-1) + \mathbf{K}(n)\boldsymbol{\xi}^{*}(\mathbf{n}), \text{ and}$$
$$\mathbf{P}(n) = \lambda^{-1}\mathbf{P}(n-1) - \lambda^{-1}\mathbf{K}(n)\mathbf{U}^{H}(n)\mathbf{P}(n-1).$$

Convergence Analysis of the RLS algorithm

The desired response and the tap input vector are assumed to be related by the multiple linear regression model.



Assumption I:

$$d(n) = \mathbf{W}_{0}^{H}\mathbf{u}(n) + e_{0}(n),$$

Where,

- \mathbf{w}_{0} is the regression parameter vector.
- $e_{0}(n)$ is the measurment noise.
- $e_{_0}(n)$ is white with zero mean and variance $\sigma_{_0}^2$.
- $e_{0}(n)$ is independent of the regressor $\mathbf{u}(n)$.
- *The exponential weighting factor* λ *is unity.*

Assumption **II**:

The input signal vector $\mathbf{u}(n)$ is drawn from a stochastic Process, which is ergodic in the autocorrelation function.

Assumption III:

The Fluctuations in the weight-error vector must be slower Compared with those of the input signal vector $\mathbf{u}(n)$.

Convergence in the Mean Value

With the help of above assumptions it can be shown that, RLS algorithm is convergent in the mean sense for $n \ge M$, Where 'M' is the number of taps in the additive transversal filter.

$$E[\hat{\mathbf{w}}(n)] = \mathbf{w}_{0} - \frac{\partial}{n}\mathbf{p}.$$

• Unlike the LMS algorithm, the RLS algorithm does not have to wait for n to be infinitely large for convergence.

• The mean-squared error in the weight vector The weight error vector is defined as,

 $\boldsymbol{\varepsilon}(n) = \boldsymbol{\widehat{w}}(n) - \boldsymbol{W}_{0}$

Expression for the mean-squared error in the weight vector,

$$E[\mathbf{\epsilon}^{H}(n)\mathbf{\epsilon}(n)] = \frac{\sigma_{0}^{2}}{n} \sum_{i=1}^{M} \frac{1}{\lambda_{i}}$$

- Ill conditioned least-squares problems may lead to poor convergence properties.
- The estimate $\hat{w}(n)$ produced converges in the norm to the parameter vector w_0 of the multiple linear regression model almost linearly with time.

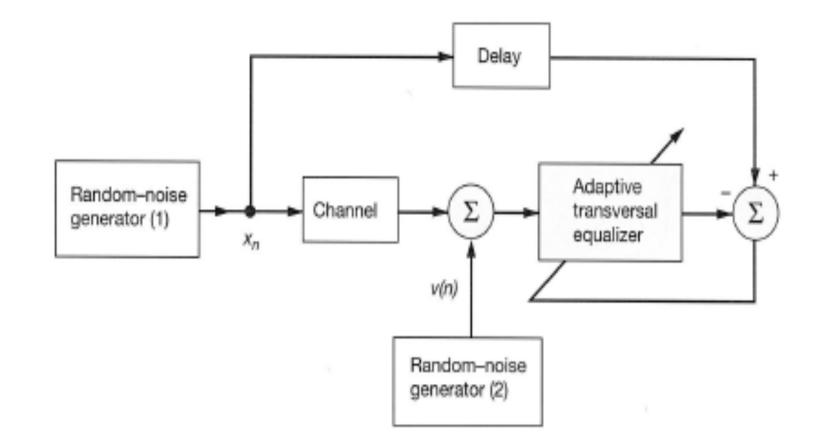
Learning curve of the RLS algorithm

Considerations on convergence:

- RLS algorithm converges in about 2M iterations, where M is the length of transversal filter
- RLS converges typically order of magnitude faster than LMS algorithm
- RLS produces zero misadjustment when operating in stationary environment (when n goes to infinity only measurement error is affecting to the precision
- convergence is independent of the eigenvalue spread

Example of RLS algorithm: Adaptive equalization I

• Block diagram of adaptive equalizer



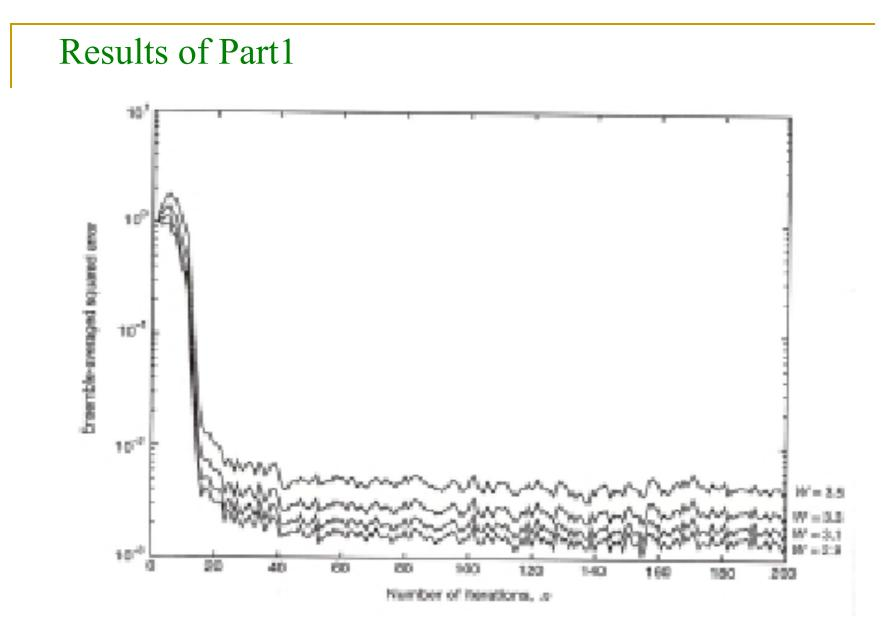
Impulse response of the channel is,

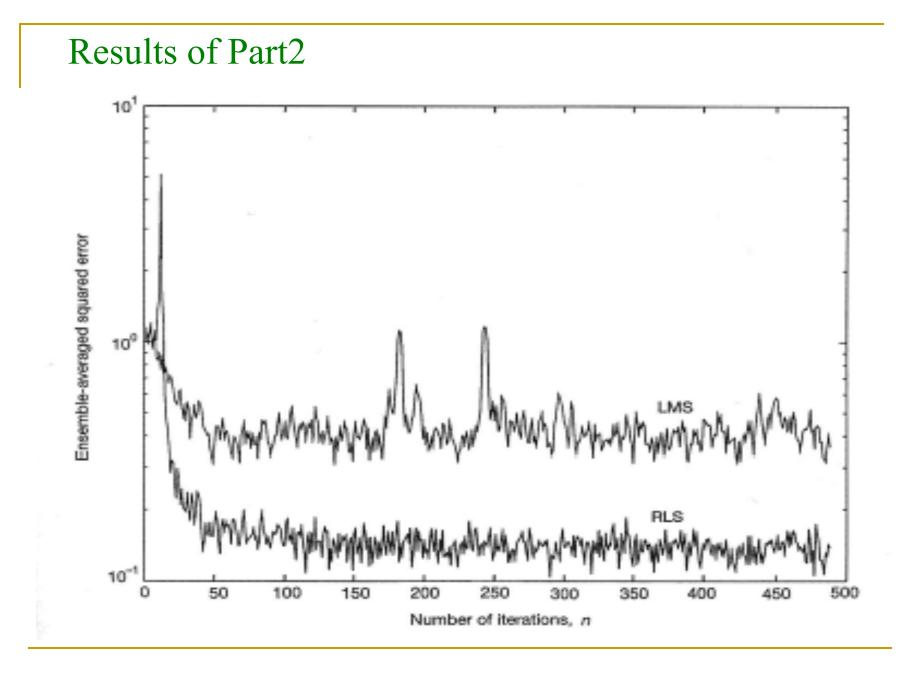
$$h_n = \begin{cases} \frac{1}{2} \left[1 + \cos\left(\frac{2\pi}{W}(n-2)\right) \right], & n = 1, 2, 3 \\ 0 & \text{otherwise} \end{cases}$$

- where W controls the amount of amplitude distortion and therefore the eigenvalue spread produced by the channel.
- •11 taps, forgetting factor = 1

Experiment is done in to parts

- part 1: signal to noise ratio is high = 30 dB
- part 2: signal to noise ratio is low = 10 dB





– Part 1 summary

- Convergence of RLS algorithm is attained in about 20 iterations (twice the number of taps).
- Rate of convergence of RLS algorithm is relatively insensitive to variations in the eigenvalue spread.
- Steady-state value of the averaged squared error produced by the RLS algorithm is small, confirming that the RLS algorithm produces zero misadjustment.
- Part 2 summary
 - The rate of convergence is nearly same for the LMS and RLS algorithm in noisy environment.